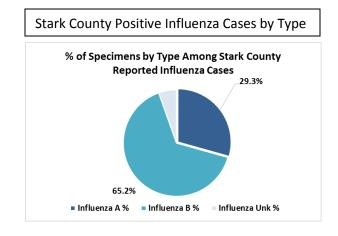
Stark County's Influenza Weekly Report Week 52 (12/22/2019 – 12/28/2019)



During Week 52:

- Stark County had 13 influenza-associated hospitalizations.
- Nationally, 5 influenza-associated pediatric deaths were reported.
- During Week 52, the following specimens were collected nationally from public health laboratories:

Type/Subtype		Week 52	% Week 52	
Influenza A		474	40.4%	
	(H1N1)pdm09	387	91.3%	
	H3N2	37	8.7%	
	The remainder were not subtyped			
Influenza B		698	59.6%	
	Yamagata	2	0.4%	
	Victoria	548	99.6%	
	The remainder were not subtyped			



So Far this Year:

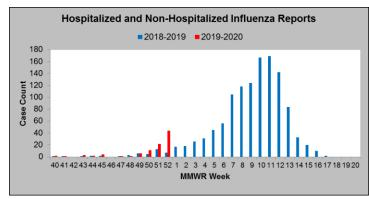
- There have been 24 influenza-associated hospitalizations in Stark County since 9/29/2019.
 - Median age of 57, range of 6 months to 90 years of age
- The national cumulative rate of influenza-associated hospitalizations was 9.2 per 100,000.
- Nationally, 27 influenza-associated pediatric deaths were reported so far this year
- Up to Week 52, the following specimens were collected nationally from public health laboratories:

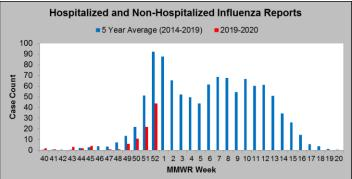
, and the parameter and the control of the control					
Type/Subtype	YTD	% YTD			
Influenza A	4090	40.8%			
(H1N1)pdm09	3028	78.1%			
H3N2	849	21.9%			
The remainder	The remainder were not subtyped				
Influenza B	5944	59.2%			
Yamagata	95	2.1%			
Victoria	4342	97.9%			
The remainder were not subtyped					

Stark County Age Adjusted & Cumulative Rate of Influenza-Associated Hospitalizations per 100,000.

Coming Soon!

Graph 1: Hospitalized and Non-Hospitalized Influenza Cases Reported to the Local Health Department.

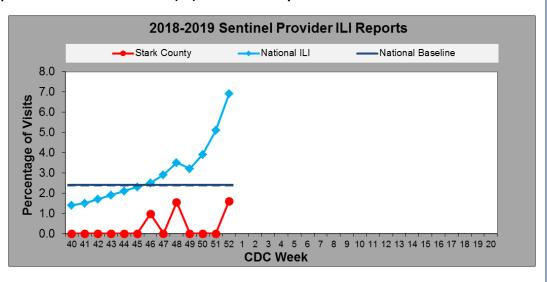




◆ There were 44 cases of hospitalized or non-hospitalized influenza reported for Week 52 in Stark County. Last year at the same time there were 7 cases reported. Stark County increased to 97 cases reported so far this year compared to 42 at this time last year.

Graph 2: Sentinel Provider Reported Influenza Like Illness (ILI) in Stark County.

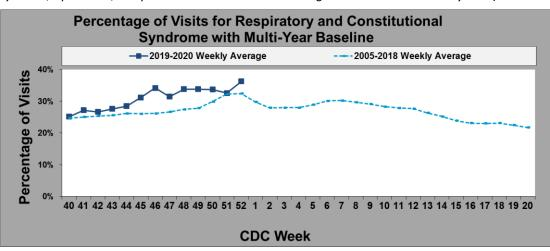
During Week 52, Stark County Sentinel Providers reported 1.6% of visits for ILI. The national reports show that 6.9% of ED visits are due to ILI, above the 2.4% baseline.



Graph 3: Emergency Department Visits for Respiratory and Constitutional Syndromes.

(Source: Health Monitoring Systems, EpiCenter, Hospital and Stat Care Patient Registration Surveillance System)

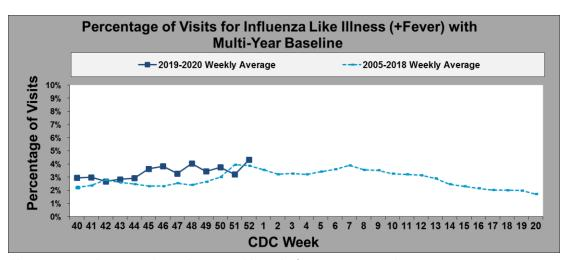
◆ ED and Stat Care visits for respiratory and constitutional syndrome increased to 36.29% of ED visits, and shot above the multi-year baseline average during Week 52.



Graph 4: Emergency Department (ED) Visits for Influenza Like Illness (+Fever).

(Source: Health Monitoring Systems, EpiCenter, Hospital and Stat Care Patient Registration Surveillance System)

◆ ED and Stat Care visits for ILI + Fever for MMWR Week 52 increased to 4.33% of ED visits, and rose above the multi-year average.

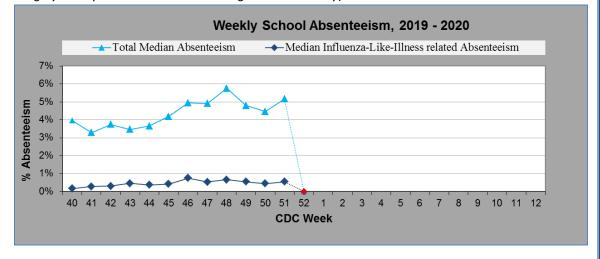


- All data presented in this weekly report are preliminary and may change as additional information is received.
- Multiyear averages included in this weekly report do not include the 2009/2010 H1N1 season.
 - If you have any questions please contact Avi Joseph at 330.493.9914 or josepha@starkhealth.org or Amanda Archer at 330.489.3327 or aarcher@cantonhealth.org

Graph 5: Stark County School Absenteeism.

(Source: Voluntary reporting by multiple school districts throughout the county)

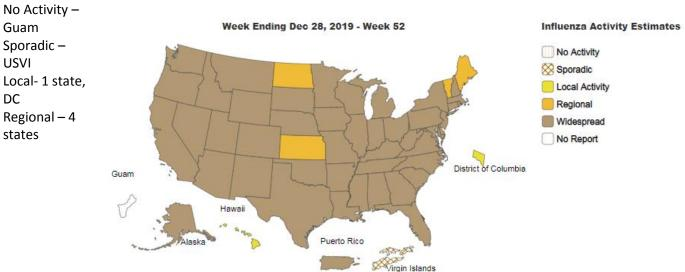
 During Week 52, school absences were not reported due to the holiday.



Map: Weekly Geographic Influenza Activity Estimates Reported by State and Territorial Epidemiologists Syndromes.

(Source: Health Monitoring Systems, EpiCenter, hospital and stat care patient registration surveillance system)

♦ During Week 52, Ohio reported widespread influenza activity, along with 44 other states and Puerto Rico









massillonohio.com/health



Stark County Health Department starkhealth.org

- All data presented in this weekly report are preliminary and may change as additional information is received.
- Multiyear averages included in this weekly report do not include the 2009/2010 H1N1 season.
 - If you have any questions please contact Avi Joseph at 330.493.9914 or josepha@starkhealth.org or Amanda Archer at 330.489.3327 or aarcher@cantonhealth.org